

40 Scotts Road, #13-00 Environment Building Singapore 228231 www.nea.gov.sg

## CLARIFICATIONS ON SITING OF KITCHEN EXHAUST OUTLETS AND COOLING TOWERS

**Reference:** NEA-SCD-OM-CIR-ENVHYG-009 **Date** : 1 March 2024 (updated on 2 October 2024)

#### CIRCULAR TO PROFESSIONAL INSTITUTIONS

Who Should Know Agencies, Developers, Architects, Engineers, Contractors, and Builders

Dear Sir/ Madam,

The Code of Practice on Environmental Health (COPEH) was last revised in September 2021. We have since received feedback seeking clarity on the following:

- i. Section 3 Ventilation, Ducting and Kitchen Exhaust Systems in Food Shop: minimum separation distance between kitchen exhaust outlet and the building it is facing; and
- ii. Section 4 Cooling Tower: acceptable structural measures;

## [Clarification] Minimum Separation Distance of Kitchen Exhaust (KE) Outlet from Nearby Buildings

2 On the design requirement in Section 3.2(a) of the COPEH, NEA has established the minimum separation distances between a KE outlet and the building, which the KE would be facing, to better guide the industry on siting of KE. The minimum separation distance is based on the type of building to clarify the term "adjacent" in the COPEH. Please see **Table 1** for the criteria.

Section 3.2(a): The fumes from the kitchen exhaust system shall be exhausted above the roof and not face in the direction of <u>adjacent buildings</u>. Where it is not practical to exhaust the fumes at or above the roof, an alternate location of the discharge point in the outdoors may be selected, and not face in the direction of <u>adjacent buildings</u>.

3 The minimum separation distance is measured horizontally from the edge of the KE outlet to the facade of the building the KE outlet is facing. (Please refer to **Appendix A** for illustrations.)

Separation distance between kitchen exhaust outlet and building it is facing (metres)
Minimally 20m
_

### Table 1: Criteria of Minimum Separation Distances

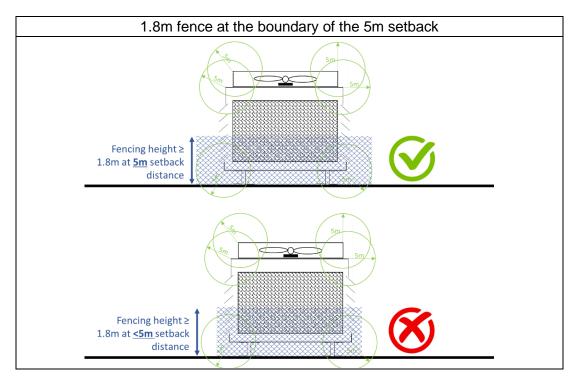
e. Primary & secondary schools	
Other types of buildings	Minimally 10m

4 KE outlets should be routed to the roof for effective dispersion. The aforementioned requirements are applicable for all proposed kitchen exhaust outlets regardless of location.

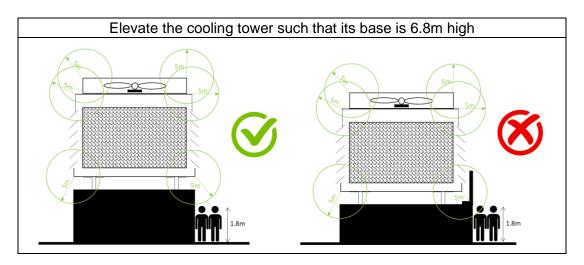
### [Clarification] Acceptable Structural Measures for Cooling Tower (CT) Siting Requirement

5 In order to comply with the COPEH requirement of siting CT at least 5m from occupied areas, pedestrian thoroughfare, trafficable areas and any other areas where access is not restricted to trained CT maintenance staff, the following structural measures shall be implemented.

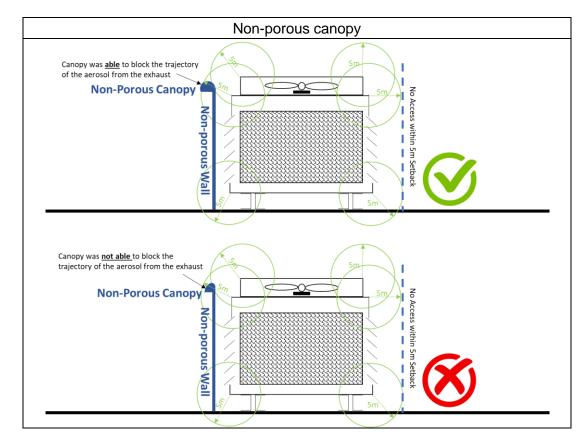
- a. All accesses (doors, gates, etc.) to the 5m setback areas of the CT shall be restricted by locking and be accessible only by maintenance staff who understand the risk of *Legionellosis* and will work in accordance with their safe work procedures based on the risk assessment done.
- b. If the CT is in an area where non-maintenance staff (including employees) can gain access to (especially at the ground floor), structural measures are required and the following can be considered.
  - i. A structural barrier such as a wall or fence of minimum height of 1.8m will need to be built around the CT, at a distance of at least 5m from the CT, to restrict access to the 5m setback areas of the CT; or



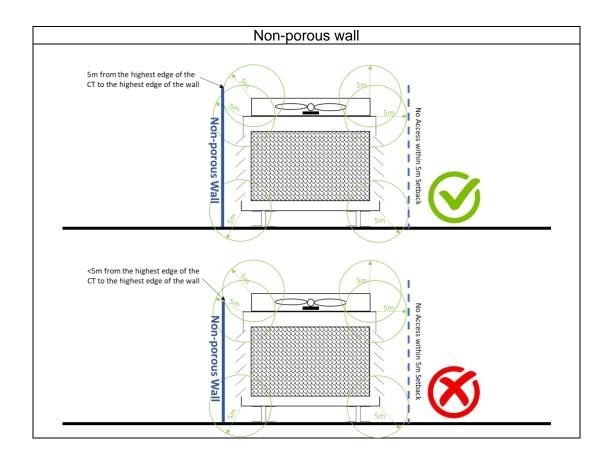
ii. A structure used to elevate the cooling tower such that its base is 6.8m high (5m setback + 1.8m adult height); or



iii. A non-porous wall with a non-porous canopy will need to be built, with the canopy extending to at least 5m (where necessary) from the nearest edge of the CT if the non-porous wall is not of sufficient height to block the 5m plume radius from edge of CT; or



iv. A non-porous wall with the highest edge of the wall at least 5m from the nearest edge of the CT



6 If any air circulating and ventilating inlet, openable window, kitchen exhaust discharge outlet, air handling system or other areas where nutrients conveyed from these systems could assist in the growth of *Legionella* bacteria in the cooling tower system are located within the 5m setback area of the CT, the above-mentioned structural measures of (b)(iii) or (b)(iv) are required to be installed between the CT and the sensitive receptor.

#### **Further clarifications**

7 Should you require further clarification on the above, please let us know through the Online Feedback Form available on the NEA website, or via the myENV or OneService mobile applications.

Thank you.

Yours Faithfully,

Eddy Wee Deputy Director Sanitation and Compliance Division

cc: The President Singapore Institute of Architects (SIA) 79 Neil Road Singapore 088904 rcs\_env@sia.org.sg

The President Association of Consulting Engineers Singapore (ACES) 18 Sin Ming Lane #06-01 Midview City Singapore 573960 secretariat@aces.org.sg

The President The Institute of Engineers Singapore (IES) 70 Bukit Tinggi Road Singapore 289758 ies@iesnet.org.sg

The President Real Estate Developers' Association of Singapore (REDAS) Block 190 Clemenceau Avenue #07-01 Singapore Shopping Centre Singapore 239924 redas\_secretariat@redas.com

The President The Singapore Contractors Association Limited (SCAL) 1 Bukit Merah Lane 2 Construction House Singapore 159760 enquiry@scal.com.sg

All CORENET E-Info Subscribers

# Appendix A: Illustrations of Minimal Separation Distance from Kitchen Exhaust Outlet to the Building it is facing

